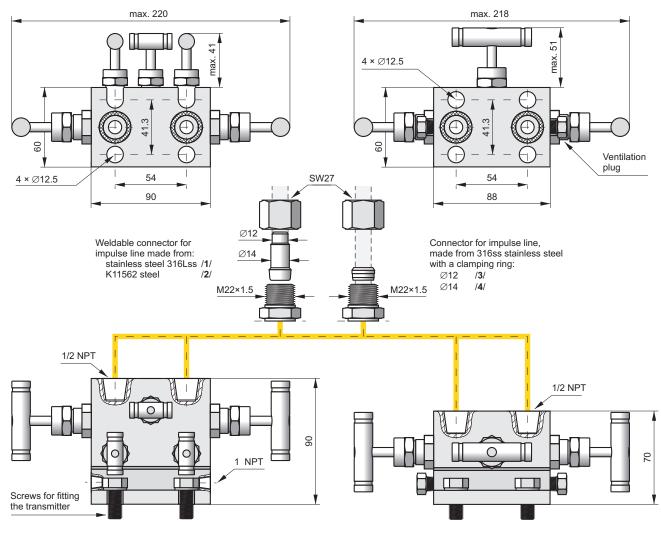


VM-5 valve

VM-3 valve

Features

3-valve and 5-valve manifolds are used where relative pressure transmitters are installed. They enable essential operations to be performed on the transmitters, such as starting up a transmitter or setting the zero position in conditions of static or atmospheric pressure. The five-valve manifold also enables a calibrator to be connected for metrological testing of the transmitter. The VM-3 and VM-5 have a modern lightweight construction. The high precision of manufacture enables individual valves to be opened and closed easily.






Technical parameters

Maximum pressure	420 bar
(according t	o the graph)
Pin packing	PTFE or grap hite
Body material	316ss
Weight: VM-3	1.8 kg
VM-5	2.54 kg

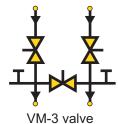
Connectors:

to the installation	– ½ NPT sockets
to the transmitter	– 54 mm spacing

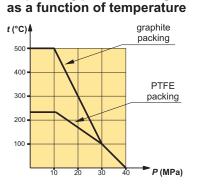
Connection diagrams

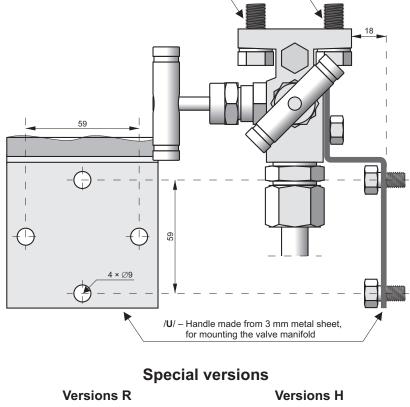


VM-5 valve



Operating pressure range





Example of installation of the VM-3

with fitting accessories

Set of screws for fitting the transmitter



Recommendations concerning selection of valves

The standard versions of the valves have Teflon pin packing; a special version is available with graphite packing. The special version should be used only when the valves operate at temperatures in excess of 200°C.

The valve manifold is supplied with seals for the collar-type output points. To order, it can be supplied additionally with a set of M10 or $^{7}/_{16}$ " screws for fitting the transmitter, connectors for impulse lines and a sheet-metal handle used to mount the valve on the construction.

Value menifolder		Code	Product
Valve manifolds: 3-valve – VM-3 //	Α	Set of M10 screws for fitting the transmitter (up to 250 bar)	
	В	Set of 7/16" × 1" screws for fitting the transmitter (up to 413 bar)	
5-valve – VM-5 / _ / _	С	Set of 7/16" × 2 ¼" screws for fitting the transmitter with covers	
		type COPLANAR	
Special versions:	T	D	Set of M10 screws for fitting the transmitter (up to 320 bar)
H – constructional versions (only VM-3)		1	Set of weldable stainless steel connectors (316ss)
R – constructional versions		2	Set of weldable steel connectors (K11562)
Graphite – graphite pin packing Additional	3	Set of connectors with \varnothing 12 clamping ring	
Tien – valve adapted to contact	equipment	4	Set of connectors with \varnothing 14 clamping ring
with oxygenequipmentNACE - NACE MR-01-75 comply– description:	U	Handle for mounting the valve	
TEMPCO sa www.tempco.be tempco@tempco.eu tel: +32 4 26494		pco@tempco.eu tel: +32 4 2649458	

Ordering procedure