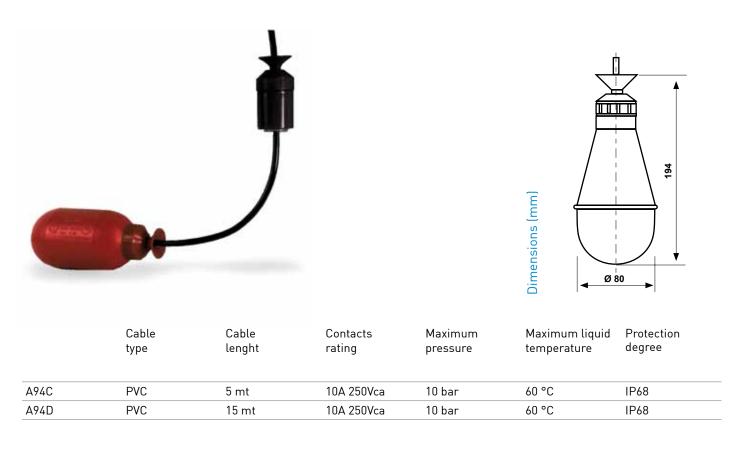
# A94 Electromechanical submersible level controls for sewage

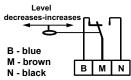
Designed to control water level in particular industrial sewage, waste water with suspended solids and turbulent water.



## **ELECTRICAL FEATURES**

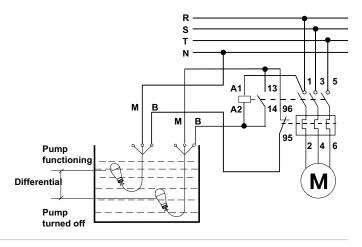
WIRING DIAGRAM FOR EMPTYING PUMP

Electrical switch with multiple self-cleaning contacts, controls pump contactor's coil, is not suitable Level to control directly the motor. decreases-increase Electrical cable of A05-VVF-RF 60 type with 3x1 mm<sup>2</sup> section for industrial water. Double insulation 4kW. B - blue



#### R s т Ν A1 13 14 96 A2 м Ν м Ν 95 Pump functioning Differential Pump turned off

WIRING DIAGRAM FOR FILLING PUMP



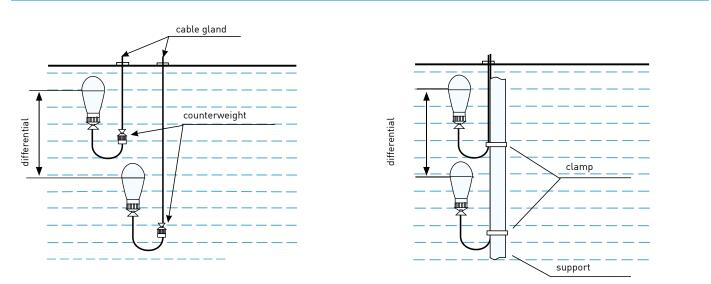
#### Complies with EN 60730-2-16 standards.

Conformity with CEE/CENELEC/HAR standards, recognized by all CEE members (Law no. 791 Directive 72-24 CEE).

### INSTALLATION

To control a pump, two float switches are required: one for minimum level, another for the maximum level. In case of signalling the minimum or maximum level, it can be used just one float switch.

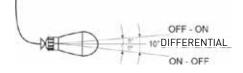
#### INSTALLATION EXAMPLE



### **OPERATION**

To operate a pump, two controls are required: one for the minimum and one for the maximum level.

To provide minimum or maximum level alarm, only one control is needed.



15

**FantiniCosmi** 

### **FEATURES**

Waterproof device. Switching - mercury-free SPDT switch. Sealed submersible float. Moplen external body, blow moulded in a single piece. Inner counterbalance located at the cable entry to ensure overturning. Internally the float switch is filled with polyurethane foam, removing residual air particles and hermetically sealing the unit, simultaneously joining the float electrical switch. Double insulation. Test class: II.

Storage and transport temperature: -25 ÷ 60 °C.