

# A1 SERIES FLOWMETERS, ALUMINUM OPTION

**FLOMEC® A1 Series Meters** are designed as self-contained, battery-powered units. Select the A1 Series when you need an accurate meter for thin petroleum-based fluid applications.

- Available in Aluminum
- Available in three sizes
- · Designed for thin petroleum based fluids

## **FEATURES / BENEFITS**

- Unique package combines Turbine and LCD into a selfcontained, compact, economical meter
- Local Display Computer features: 2 Non-Volatile Totals (Batch Total = Resettable, Total = Non-resettable) and Rate of Flow
- Output capabilities available to communicate with process control equipment
- · Lightweight, compact design allows for easy installation
- · AAA Alkaline battery life: 2 years
- 12 selectable engineering units (gallons or liters are standard defaults)
- Factory calibration

# APPLICATIONS

- Fuel Transfer
- Batching / Blending
- Fuel Products

# **PRODUCT CONFIGURATION**

## **1** PRODUCT IDENTIFIER:

A1 = Electronic Digital Meter

### **2** ELECTRONIC CHOICE:

*Computer Display, Meter Mounted* **Q9** = Q9 2-Button Computer

- Computer Display & Module, Meter Mounted\*
- **P9** = Q9 2-Button Computer w/Pulse Out Module, includes External Power and 10 ft. of Cable
- **42** = Q9 2-Button Computer w/4-20mA Module and 10 ft. of Cable

Module, Meter Mounted (No Display)\* **PO** = Pulse Out (Unscaled) Conditioned Signal Module w/Cable

PO = Pulse Out (Onscaled) Conditioned Signal Module W/Cable

Retrofit Computer Kit (Display Only) **R9** = Q9 2-Button Computer Retrofit Kit (Replaces 09 Display)

No Electronics - Turbine Only

XX = No Electronics - Turbine Only

\*All Electronics Approvals Void

## **3 CALIBRATION:**

**GM** = Factory Default Calibration in Gallons **LM** = Factory Default Calibration in Liters **XX** = No Computer

## **4** TURBINE SIZE:

A025 = Aluminum - Low Flow A100 = Aluminum - 1 inch A200 = Aluminum - 2 inch X### = No Turbine\*\*

\*\*When ordering Display Only, the ### should be the turbine size.

### 5 FITTING TYPE:

- N = NPT (Female)
- I = ISO (Female) BSPT
- **B** = BSPP Female
- $\mathbf{X} = \text{No Turbine}$

## 6 PACKAGING:

- With FM, ATEX & IEC Approval for HAZARDOUS AREA
- A1 = Standard or Low Flow, 1 inch (w/Q9 & R9 Electronics Choice)
- A2 = Standard, 2 inch (w/Q9 & R9 Electronics Choice)
- B1 = Standard or Low Flow, 1 inch Turbine Only
- B2 = Standard, 2 inch Turbine Only
- B3 = Display Only

Non-Approved Version - SAFE AREA ONLY

**C2** = Low Flow through 2 inch Turbines (w/P9, 42, & PO Electronics Choice)

1	2	3	4	5	6	
>>> A1	<b>Q</b> 9	GM	A100	Ν	<b>A1</b>	





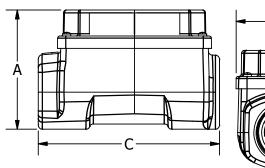
<sup>†</sup>All A1 Series Q9 Displays have the CE, NEMA 4, and IP65 approval.

# **SPECIFICATIONS**

Meter Sizes Available:		A025 (Low Flow), A100 (1 inch), A200 (2 inch)		
Design Type:	A025	Paddlewheel		
	A100	Turbine		
	A200	Turbine	Turbine	
Fitting Size / Fitting Type:	A025	1 inch / NPT, ISO⁺ or BSPP (Female)		
	A100	1 inch / NPT, ISO $^{+}$ or BSPP (Female)		
	A200	2 inch / NPT, ISO⁺		
Flow Range:	A025	0.3 - 3 GPM	1 - 11 L/min	
	A100	3 - 50 GPM	11 - 190 L/min	
	A200	30 - 300 GPM	114 - 1,135 L/min	
Accuracy (% c	of Reading):	A025: Application Dependent <sup>1</sup>		
		A100, A200: ± 1.5%		
Repeatability:		A025	± 1.0%	
		A100	± 0.2%	
		A200	± 0.2%	

+ISO 7 Designation is RC.

 $^{\prime}Accuracy can vary up to \pm 5\%$  depending on installation and fluid type. Field calibration is recommended for best accuracy.



# **DIMENSIONS**

	A025, 1 in. Low Flow	A100, 1 in.	A200, 2 in.
A =	2.5 in.	2.5 in.	4.25 in.
Height*	(6.3 cm)	(6.3 cm)	(11.4 cm)
B =	2.0 in.	2.0 in.	3.0 in.
Width	(5.1 cm)	(5.1 cm)	(7.6 cm)
C =	4.0 in.	4.0 in.	6.0 in.
Length	(10.1 cm)	(10.1 cm)	(15.2 cm)

\*Height includes 0.7 in. (1.8 cm) for the computer electronics.

Pressure Rating (Aluminum):		300 psi (21 bar)		
Operating Temperature Range:		-40° F to 250° F (-40° C to 121° C)		
with Safe Are	ea Only Display:	0° F to 140° F (-18° C to 60° C)		
with Intrinsica	lly Safe Display:	0° F to 129° F (-18° C to 54° C)		
Typical	A025	2,200 PPG (581 Pulses/L)		
K-Factor:	A100	730 PPG (193 Pulses/L)		
	A200	72 PPG (19 Puls	es/L)	
Frequency Range:	A025	11-110 Hz @ 0.3-3 GPM (1-11 L/min)		
	A100	36.5-608.3 Hz @ 3-50 GPM (11-190 L/min)		
	A200	36-360 Hz @ 30-300 GPM (114-1135 L/min)		
Recommended	Recommended Strainer Size:		55 mesh (275 µm)	
		A100	28 mesh (700 μm)	
		A200	28 mesh (700 μm)	
Wetted	Housing:	Aluminum		
Materials (Aluminum):	Bearings:	Ceramic (96% Alumina)		
	Shaft:	Tungsten Carbide		
	Rotor:	Nylon		
	Rings:	316 Stainless Steel		
Calibration	Comes standar	dard with A1 Series meters.		
Report:	N.I.S.T Certification available.			

# **ACCESSORIES**

В

Part No.	Description
113275-10	FM Approved Remote Kit Assembly <sup>‡</sup>
113435-10	Conditioned Signal Output Module
125260-02	90° Display Adapter Kit
120077-01	FM Approved Sensor Kit <sup>‡</sup>
120077-02	ATEX Approved Sensor Kit <sup>‡</sup>
113524-01	Connector Kit for FM or ATEX Approved Sensor <sup>‡</sup>
125060-10	Pulse Out, External Power, Scaled Pulse Module
125100-10	4-20 mA Module

<sup>*t*</sup>Does not make Non-FM or Non-ATEX Approved meters FM or ATEX Approved.



Service & Warranty: For technical assistance, warranty replacement or repair contact your FLOMEC® or GPI® distributor: In North or South America: 888-996-3837 / FLOMECmeters.com Outside North or South America: +61 2 9540 4433 / FLOMECmeters.com IND-1043-A1 Aluminum Rev A 02/2022



# A1 SERIES FLOWMETERS, **NYLON OPTION**

FLOMEC® A1 Series Meters are designed as self-contained, battery powered units. Select the A1 Series when you need an accurate meter for water or non-aggressive chemical applications.

- · Available in Nylon
- Nylon meter for use in water or non-aggressive chemical applications


## FEATURES / BENEFITS

- Unique package combines Turbine and LCD into a self-contained, compact, economical meter
- Local Display Computer features: 2 Non-Volatile Totals (Batch Total = Resettable, Total = Non-resettable) and Rate of Flow
- Output capabilities available to communicate with process control equipment
- · Lightweight, compact design allows for easy installation
- · AAA Alkaline battery life: 2 years
- 12 selectable engineering units (gallons or liters are standard defaults)
- · Factory calibration

## **APPLICATIONS**

- Water / Non-Aggressive Chemicals
- · Plant Process Water
- Batching / Blending
- Solvents / Glycol Chemical Feed Lines

Ag Chemicals



# PRODUCT CONFIGURATION

#### **1** PRODUCT IDENTIFIER:

A1 = Electronic Digital Meter

## **2** ELECTRONIC CHOICE:

Computer Display, Meter Mounted Q9 = Q9 2-Button Computer

Computer Display & Module, Meter Mounted\*

- P9 = Q9 2-Button Computer w/Pulse Out Module, includes External Power and 10 ft. of Cable
- 42 = Q9 2-Button Computer w/4-20mA Module and 10 ft. of Cable

Module, Meter Mounted (No Display)\* PO = Pulse Out (Unscaled) Conditioned Signal Module w/Cable

Retrofit Computer Kit (Display Only) R9 = Q9 2-Button Computer Retrofit Kit (Replaces 09 Display)

No Electronics - Turbine Only **XX** = No Electronics - Turbine Only

\*All Electronics Approvals Void

## **3 CALIBRATION:**

**GM** = Factory Default Calibration in Gallons **LM** = Factory Default Calibration in Liters **XX** = No Computer

### **4 TURBINE SIZE:**

N025 = Nvlon - Low Flow **N100** = Nylon - 1 inch X### = No Turbine\*\*

\*\*When ordering Display Only, the ### should be the turbine size.

## 5 FITTING TYPE:

N = NPT (Female) I = ISO (Female) BSPT **X** = No Turbine

## 6 PACKAGING:

With FM, ATEX & IEC Approval for HAZARDOUS AREA

- A1 = Standard or Low Flow, 1 inch (w/Q9 & R9 Electronics Choice)
- A2 = Standard, 2 inch (w/Q9 & R9 Electronics Choice)
- **B1** = Standard or Low Flow, 1 inch Turbine Only
- B3 = Display Only

Non-Approved Version - SAFE AREA ONLY

C2 = Low Flow and 1 inch Turbines (w/P9, 42, & PO Electronics Choice)





<sup>†</sup>All A1 Series Q9 Displays have the CE, NEMA 4, and IP65 approval.

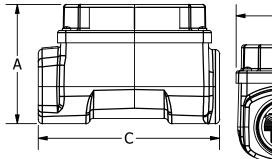


## **SPECIFICATIONS**

Meter Sizes Available:		N025 (Low Flow), N100 (1 inch)		
Design Type:	N025	Paddlewheel		
	N100	Turbine		
Fitting Size / Fitting Type:	N025	1 inch / NPT, ISO⁺ (Female)		
	N100	1 inch / NPT, ISO⁺ (Female)		
Flow Range:	N025	0.3 - 3 GPM	1 - 11 L/min	
	N100	3 - 50 GPM	11 - 190 L/min	
Accuracy (% of Reading):		N025: Application Dependent <sup>1</sup>		
		N100: ± 1.5%		
Repeatability:		N025	± 1.0%	
		N100	± 0.2%	

#### +ISO 7 Designation is RC.

<sup>1</sup>Accuracy can vary up to  $\pm$  5% depending on installation and fluid type. Field calibration is recommended for best accuracy.



# **DIMENSIONS**

	N025, 1 in. Low Flow	N100, 1 in.
A =	2.5 in.	2.5 in.
Height*	(6.3 cm)	(6.3 cm)
B =	2.0 in.	2.0 in.
Width	(5.1 cm)	(5.1 cm)
C =	4.0 in.	4.0 in.
Length	(10.1 cm)	(10.1 cm)

\*Height includes 0.7 in. (1.8 cm) for the computer electronics.

Pressure Rating (Nylon):		150 psi (10.3 bar)		
Operating Temperature Range:		-40° F to 250° F (-40° C to 121° C)		
with Safe Are	with Safe Area Only Display:		0° F to 140° F (-18° C to 60° C)	
with Intrinsica	with Intrinsically Safe Display:		0° F to 129° F (-18° C to 54° C)	
Typical	N025	2200 PPG (581 I	Pulses/L)	
K-Factor:	N100	730 PPG (193 P	ulses/L)	
Frequency Range:	N025	11-110 Hz @ 0.3-3 GPM (1-11 L/min)		
	N100	36.5-608.3 Hz @ 3-50 GPM (11-190 L/min)		
Recommended	d Strainer Size:	N025	55 mesh (275 µm)	
			28 mesh (700 µm)	
Wetted	Housing:	Nylon		
Materials (Nylon:	Bearings:	Ceramic (96% Alumina)		
(**)****	Shaft:	Tungsten Carbide		
	Rotor:	Nylon		
	Rings:	316 Stainless St	eel	
Calibration	Comes standard	Comes standard with A1 Series meters.		
Report:	N.I.S.T Certification available.			

# **ACCESSORIES**

В

Part No.	Description
113275-10	FM Approved Remote Kit Assembly <sup>‡</sup>
113435-10	Conditioned Signal Output Module
125260-02	90° Display Adapter Kit
120077-01	FM Approved Sensor Kit <sup>‡</sup>
120077-02	ATEX Approved Sensor Kit <sup>‡</sup>
113524-01	Connector Kit for FM or ATEX Approved Sensor <sup>‡</sup>
125060-10	Pulse Out, External Power, Scaled Pulse Module
125100-10	4-20 mA Module

<sup>‡</sup>Does not make Non-FM or Non-ATEX Approved meters FM or ATEX Approved.



TEMPCO sa www.tempco.be

Service & Warranty: For technical assistance, warranty replacement or repair contact your FLOMEC® or GPI® distributor: In North or South America: 888-996-3837 / FLOMECmeters.com Outside North or South America: +61 2 9540 4433 / FLOMECmeters.com

IND-1043-A1 Nylon Rev A 02/2022