

Display WW-11ALW





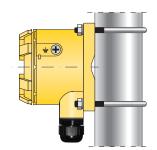
- √ Backlight display 5 × 10 mm
- ✓ Current input 4...20 mA
- ✓ Aluminum, wall or pipe mounted casing
- ✓ IP66
- ✓ Intrinsic safety certificate

Application and function

The **WW-11ALW** digital indicator is designed to be used with any device with a 4...20 mA. The WW-11ALW has a configurable range of readings from -99999 to 99999. It has a display with 10 mm high figures. The position of the decimal point is also configurable. In addition display shows units of measured value and value of current in current loop or percentage of measuring range. Display can be mounted directly on wall or on Ø35...Ø65mm The indicator does not require an external power supply.

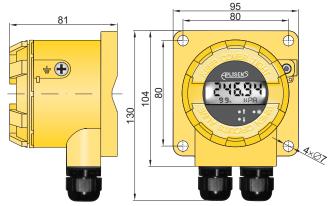
Technical data

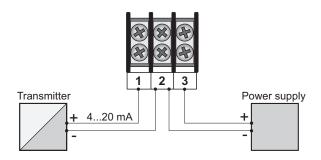




Mounting bracket for for mounting WW-11ALW on vertical or horizontal pipe Ø35...Ø65

Ordering code: Mounting bracket WW-11ALW





Electrical diagram

Ordering procedure WW-11ALW /

Options: IP67, Ex, Ex(Da), PP

IP67 - ingress protection class IP67 Ex - Intrinsic Safety version

⟨£x⟩ II 2G Ex ia IIC T4 Gb

Ex(Da) - Intrinsic Safety version

II 2G Ex ia IIC T4 Gb
II 1D Ex ia IIIIC T110°C Da

PP - version for transmitetrs with capillary in cable (not avaliable in Ex and Ex(Da) version)

Factory settings: range: 0...100,00; unit: %; current value in measuring loop 4...20 mA