
# Hand Valves

## Hand Valves

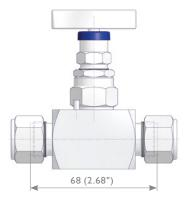
AS-Schneider Hand Valves are available with a lot of options. We are showing on this page just the standard types. You find a lot more options on the next page – Ordering Information Hand Valves.

The dimensions shown apply only to the illustrated valves (1/2 NPT Threaded) – if you need the dimensions for your individual type or should you still not find your options at all please contact the factory.

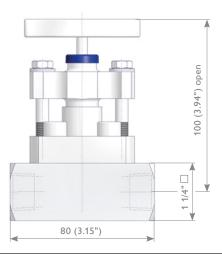
#### Hand Valve Female x Female Threaded HAFF Type



Hand Valve with Integral Tube Fittings HATT Type



Hand Valve with OS&Y Bolted Bonnet HFFF Type

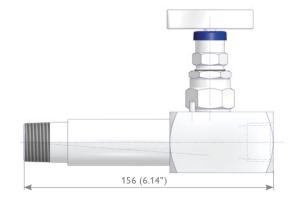


#### Hand Valve Male x Female Threaded HAMF Type





Hand Valve with Extended Body HXMF Type Extended by approx. 3"



#### Angle Hand Valve HLMF Type



Bore Size 10 mm: Depending on connection size Width = 1 1/4"

14 Hand Valves

## Hand Valves

## **Ordering Information**

						1	2	3	4	5	6	7	8	9	10	11	12	13	14	15	
						H	A	т	т	S	А	-	R	4	R	4		Μ	S		
	Hand Valves					_															
	Basic Design		Angle Hand Velve (Sereived	Panna																	
	Screwed Bonnet OS&Y Bonnet	L X	Angle Hand Valve (Screwed Extended Body (Screwed Bor		et)																
	Inlet			,																	
	Male	В	Butt Weld End																		
	Female Integral Tube Fitting	S A	Socket Weld End 1/2 NPT with Tube Fitting																		
	Outlet																				
	Male	B	Butt Weld End																		
	Female Integral Tube Fitting	S A	Socket Weld End 1/2 NPT with Tube Fitting																		
	Material																				
	1.4401 / 1.4404 / 316 / 316L	F	Duplex UNS S31803	В		JNS 531															
	Alloy 400 UNS N04400 Alloy C-276 UNS N10276	D V	Super Duplex UNS S32750 Alloy 625 UNS N06625	Т	litaniu	um Grad	e 2														
_	Bonnet																				
	PTFE	K	O-Ring FKM (FPM by ISO)																		
	Graphite ISO FE Series Type 1	W 2	Carbon filled PTFE – TA-Luft Bellows sealed PN 100																		
	ISO FE Series Type 3																				
	Inlet																				
_	Thread Type NPT	С	Fitting Type Single Ferrule Tube Fitting	4	Butt V 1/2" Pi	Veld End ipe			D		t Weld mm Tul	End be (Ø 12	.2 mm)								
	BSP Parallel (G) – DIN 3852-2	К	Twin Ferrule Tube Fitting	6	3/4" Pi	ipe			E	For 14	mm Tul	be (Ø 14		)							
٤	BSP Taper (R/Rc) – ISO 7/1			D E	12 mm 14 mm				2	For 1/4	<sup>‡</sup> " Pipe										
	Inch Sizes		Tube Fitting Sizes		Wall T	hicknes	s Butt \	Weld	А	Socke	t Weld										
	1/4 1/2	1 2	6 resp. 6S 8 resp. 8S	P Q	Schedu Schedu																
	3/4	3	10 resp. 10S	2	2.0 mm																
		4 7	12 resp. 12S 1/4"	8 A	2.6 mm 3.2 mm																
		8	3/8"		5.2 mm																
	0.44	9	1/2"																		
	Outlet Thread Type	1	Fitting Type		Butt W	Veld End				Socke	t Weld	End									
V	NPT	С	Single Ferrule Tube Fitting	4	1/2" Pi	ipe			D			oe (Ø 12									
	BSP Parallel (G) - DIN 3852 BSP Taper (R/Rc) - ISO 7/1	К	Twin Ferrule Tube Fitting	6 D	3/4" Pi 12 mm				E 2	For 14 mm Tube (Ø 14.25 mm) For 1/4" Pipe											
				Е	14 mm																
	Inch Sizes		Tube Fitting Sizes			hicknes	s Butt \	Weld	А	Socke	t Weld										
	1/4 1/2	1 2	6 resp. 6S 8 resp. 8S	P Q	Schedu Schedu																
6	3/4	3 4	10 resp. 10S	2 8	2.0 mm 2.6 mm																
		7	12 resp. 12S 1/4"	A	3.2 mm																
		8 9	3/8" 1/2"																		
	Options - Specify in alpha		I order (digits first, then let	ters)																	
в			Service – For PTFE Packing on																		
	PCTFE Soft Tip POM Soft Tip																				
5	Stellite Valve Tip																				
	10,000 psi (689 bar) for PTFE Power Piping ASME B31.1 – F		g I 7,252 psi (500 bar) for Grap phite Packing only	ohite Pa	acking																
<	Arctic Operations (-55°C (-6	7°F)) –																			
	Wetted Parts with 3.1 certifie Panel Mounting	cate																			
	Operation Options																				
J	Stainless Steel Handwheel w																				
	Anti-Tamper Bonnet (Key to Anti-Tamper Bonnet (1 Key s																				
	AT-Key Lock Bonnet Design																				
	Padlock for Anti-Tamper Bon	net / Al	F-Key Lock Bonnet Design																		
J			material list are supplied accor		NACE	AD A4 TE	MDATE		100 1-	454 (*		、 、		-	1. 2						